

Data Sheet

PLUS+1® Extended Memory Controller MC050-118



Mobile Machine Management

The MC050-118 Extended Memory Controller is an element of the flexible, powerful, expandable and affordable PLUS+1 family of mobile machine management products. It is a general-purpose controller that is equally suited for use as an element of a distributed machine control system or as a stand-alone device.

Product Highlights

The MC050-118 Extended Memory Controller is pin compatible with the PLUS+1 MC050-010 Controller. It employs a 32 bit Cortex-M3 Processor, providing the controller with extremely fast single cycle processing speed and 1024K internal flash. Extended Memory features include 2 MB flash vault memory for application data logging and an application key that enables the use of Danfoss developed GUIDE machine control solutions.

Application Development

Users develop MC050-118 applications with PLUS+1 GUIDE. This Microsoft Windows based development environment features a user-friendly, field proven, graphical programming tool, application downloader, and service/diagnostic tool.

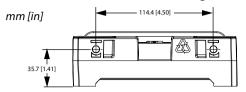
Features

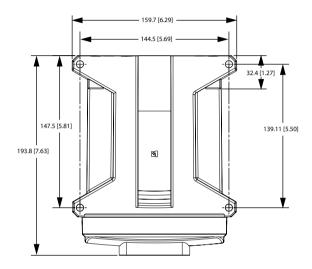
- User-programmable with PLUS+1 GUIDE (Graphical User Integrated Development Environment)
- Contains application key required to run Danfoss developed machine control application software
- 50 pins: 1 Deutsch® DRC connector
- ARM 32 bit Cortex-M3 running at 120 MHz
- FRAM non-volatile memory
- 2 MB flash vault memory
- 12 bit analog-to-digital converter
- 22 inputs
 - 6 universal (DIN/AIN/FreqIN) that are userdefined as either:
 - *Analog:* With configurable ranges 0 to 5.25 Vdc or 0 to 36 Vdc
 - *Digital*: Pull up (5 Vdc), pull down (0 Vdc) or pull to center (2.5 Vdc)
 - Frequency (timing): 1 Hz to 10 kHz
 - 6 digital (DIN) configurable as pull up (5 Vdc), pull down (0 Vdc)
 - 4 digital/analog (DIN/AIN) that are user-defined as either:
 - *Digital:* Pull up (5 Vdc), pull down (0 Vdc) or pull to center (2.5 Vdc)
 - *Analog:* With configurable ranges 0 to 5.25 Vdc or 0 to 36 Vdc

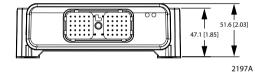
- 4 analog (AIN/Temp/Rheo) 0 to 5.25 Vdc or 0 to 10,000 Ohm rheostat
- 2 fixed range analog (AIN/CAN shield)
 0 to 5.25 Vdc or CAN shield pin
- 16 outputs
- 10 universal (PWMOUT/DOUT/PVGOUT) that are user-defined as either:
 - Digital: (3 A), configurable as source or sink; PWM: (30 to 4000 Hz), configurable as open or closed loop with current control; Analog voltage: open loop PWM at 4000 Hz
 - Any PWMOUT/DOUT/PVGOUT can be used to provide reference power to one PVG valve.
- 3 digital (DOUT) (3 A), configurable as source only
- 3 digital/PVG power supply (DOUT/PVG Pwr) (3
 A), user-configurable; one DOUT/PVG Pwr will power up to three PVGs
- 9 to 36 Vdc power supply, monitored internally
- 2 CAN 2.0 B ports
- Power supply for external sensors rated at 5 Vdc to 450 mA, monitored and regulated internally
- 2 LEDs under user control
- 3 mounting alternatives: stack, end, or side
- CE compliant



MC050-118 Dimensions and Pin Assignments







Caution

PCB damage may occur. All device power supply + pins must be connected to battery +.

Caution

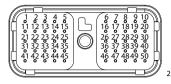
This device is not field serviceable. Opening the device housing will void the warranty.

Specifications

•		
Supply voltage	9 to 36 Vdc	
Operating temperature (ambient)	-40°C to 70°C [-40°F to 158°F]	
Storage temperature	-40°C to 85°C [-40°F to 185°F]	
Programming temperature	-40°C to 70°C [-40°F to 158°F]	
IP rating (with mating connector attached)	IP 67	
EMI/RFI rating	100 V/M	
Weight	0.53 kg [1.16 lb]	
Vibration	IEC 60068-2-64	
Shock	IEC 60068-2-27 test Ea	
Maximum current, sourcing	19 40 A	
Maximum current, sinking	8 A	

Danfoss Power Solutions (US) Company 2800 East 13th Street Ames, IA 50010, USA Phone: +1 515 239 6000

Danfoss Power Solutions GmbH & Co. OHG Krokamp 35 D-24539 Neumünster, Germany Phone: +49 4321 871 0 MC050-128 50 pin Connector



Pin	Controller function		
C1-P1	Power ground -		
C1-P2	Power supply +	ĺ	
C1-P3	CAN0+		
C1-P4	CAN0 -		
C1-P5	AIN/CAN0 shield		
C1-P6	DIN		
C1-P7	DIN		
C1-P8	5 Vdc sensor power +		
C1-P9	Sensor power ground -		
C1-P10	DIN		
C1-P11	DIN		
C1-P12	DIN	ĺ	
C1-P13	DIN		
C1-P14	DIN/AIN		
C1-P15	DIN/AIN		
C1-P16	DIN/AIN		
C1-P17	DIN/AIN		
C1-P18	P18 DIN/AIN/FreqIN		
C1-P19	DIN/AIN/FreqIN		
C1-P20	CAN1 +		
C1-P21	CAN1 -		
C1-P22	AIN/CAN1 shield		
C1-P23	DIN/AIN/FreqIN		
C1-P24	DIN/AIN/FreqIN		
C1-P25	DIN/AIN/FreqIN		

Pin	Controller function	
C1-P26	DIN/AIN/FreqIN	
C1-P27	AIN/Temp/Rheo	
C1-P28	AIN/Temp/Rheo	
C1-P29	AIN/Temp/Rheo	
C1-P30	AIN/Temp/Rheo	
C1-P31	DOUT	
C1-P32	DOUT	
C1-P33	DOUT	
C1-P34	DOUT/PVG Pwr	
C1-P35	DOUT/PVG Pwr	
C1-P36	DOUT/PVG Pwr	
C1-P37	PWMOUT/DOUT/PVGOUT	
C1-P38	PWMOUT/DOUT/PVGOUT	
C1-P39	PWMOUT/DOUT/PVGOUT	
C1-P40	PWMOUT/DOUT/PVGOUT	
C1-P41	PWMOUT/DOUT/PVGOUT	
C1-P42	PWMOUT/DOUT/PVGOUT	
C1-P43	PWMOUT/DOUT/PVGOUT	
C1-P44	PWMOUT/DOUT/PVGOUT	
C1-P45	PWMOUT/DOUT/PVGOUT	
C1-P46	PWMOUT/DOUT/PVGOUT	
C1-P47	Power supply +	
C1-P48	Power supply +	
C1-P49	Power supply +	
C1-P50	Power supply +	

Use care when wiring mating connector.
Above pinouts are for device pins.

Ordering Information

11130300	MC050-118	11130960
----------	-----------	----------

Related products	Danfoss part numbers		
CG150 CAN/USB Gateway	10104136		
Deutsch® mating connector bag assembly	10102024 (16 to 20 AWG)	10100946 (20 to 24 AWG)	
PLUS+1 GUIDE single user license	10101000		

Danfoss product literature on line at: www.danfoss.com

Danfoss Power Solutions ApS Nordborgvei 81

Nordborgvej 81 DK-6430 Nordborg, Denmark Phone: +45 7488 2222 Danfoss Power Solutions Trading (Shanghai) Co. Ltd. Building #22, No. 1000 Jin Hai Rd Jin Qiao, Pudong New District Shanghai, China 201206

Phone: +86 21 3418 5200

Danfoss can accept no responsibility for possible errors in catalogues, brochures and other printed material. Danfoss reserves the right to alter its products without notice. This also applies to products already on order provided that such alterations can be made without changes being necessary in specifications already agreed.

All trademarks in this material are property of the respective companies. Danfoss and the Danfoss logotype are trademarks of Danfoss A/S. All rights reserved.