

Data Sheet

SteeringEHi Steering Valve

Danfoss Electrohydraulic In-line Steering Valve (EHi) is intended for off-road use. The EHi is designed for easy integration in new vehicles, as well as upgrading existing vehicles.

EHi with PVED-CLS actuator module form a fail-safe steering valve, category 3 according to ISO 13849-1. EHi fitted with PVED-CLS actuator, as well as a full steering subsystem specification, has a 3rd party certification available.

The EHi is a flexible alternative to Danfoss OSPE, for vehicles where space around the steering unit is particularly limited.

The EHi may be applied for fail-safe Steer-by-Wire applications, joystick or mini wheel for slow moving vehicles. Four-wheel steering, the EHi may be applied for steering the rear axle, for vehicles where fail-safe operation is acceptable.



Features

Valve options

- Integrated priority valve, 45 or 90 l/min
- Flow range selections 12, 20, 30, 40, 50 or 70 l/min
- Port thread metric DIN 6149-1

Control options

- Full feature steering and safety controller PVED-CLS
 - Auto guidance ISO 11783 Variable displacement / quick steering
 - Joystick interface Mini wheel interface
 - Safety functions PLd / SIL2
 - Hydraulic disengage CAT 3 fail-safe steering
- CAN bus flow command PVED-CC
- Analogue ratio-metric PVES

Hydraulic system configurations

- · Load sense reaction and non-reaction
- Load sense static and dynamic
- Open center reaction and non-reaction
- Closed center

Compliance (with PVED-CLS)

- IEC 61508-1(ed.2) (SIL2)
- IEC 61508-2(ed.2) (SIL2)
- IEC 61508-3(ed.2) (SIL2)
- EN 16590-1:2014 (AgPLd, SRL3)
- EN 16590-2:2014 (AgPLd, SRL3)
- EN 16590-3:2014 (AgPLd, SRL3)
- EN 16590-4:2014 (AgPLd, SRL3)
- ISO 13849-1:2008 (up to Cat 3, PLd)
- ISO 13849-2:2012 (up to Cat 3, PLd)

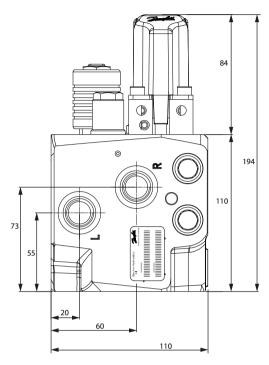
Comprehensive technical literature online at *powersolutions.danfoss.com*

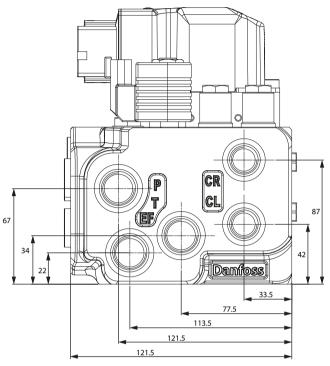
© Danfoss | April 2017 Al00000322en-US0201 | 1



Dimensions

Outline dimensions in millimeters





rpu1484516161594

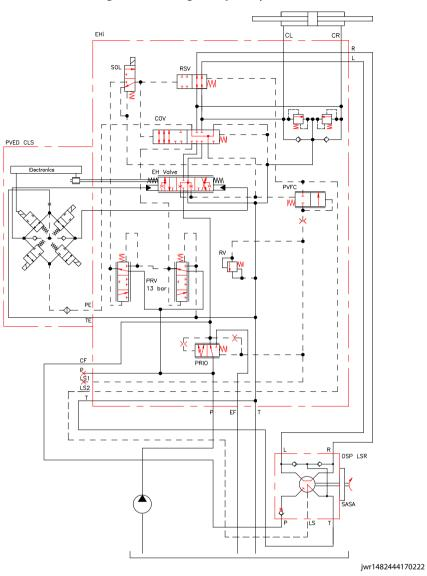
Technical data

Steering flow	12, 20, 30, 40, 50, 70 l/min					
Max. system pressure	210 bar (280 bar)					
Max. back pressure (T-port)	25 bar					
Priority valve flow	45 and 90 l/min					
PVE actuators	PVED-CLS, PVED-CC, PVES					
Weight	11.2 kg (24.7 lbs).					

2 | © Danfoss | April 2017 Al00000322en-US0201



EHi for Load Sensing reaction, integrated priority valve



Applications and Steering devices

Contact your local Danfoss Power Solutions representative.

© Danfoss | April 2017 Al00000322en-US0201 | 3



EHi standard configurations

- OEM installation
- SBW fail-safe
- Rear axle / 4WS
- GPS universal

Configurations	OEM installation						SBW / 4WS	4WS	GPS Universal	
	EHi-1	EHi-2	EHi-3*	EHi-4	EHi-5	EHi-6	EHi-7	EHi-8*	EHi-9*	EHi-10*
Hydraulic Circuit	Load	Open	Closed	Load	Load	Load	SBW fail-	4 Wheel	Load Sensing	Open Center
Feature	Sensing	Center	Center	Sensing	Sensing	Sensing	safe / 4 Wheel	Steering	(Static and	With/Without
					Reaction	Reaction	Steering		Dynamic) With/Without Reaction	Reaction
EH w. PVES, D CC, CLS	•	•	•	•	•	•	•	•	•	•
Cut-off valve	•	•	•	•	•	•	•	•	•	•
Relief valve	•	•	•	•	•	•	•	•	•	•
Priority valve		•	•	•	•		•	•		•
Shock-suction valves					•	•	•	•	•	•
PVFC LS resolver valve	•			•	•	•			•	•
Reaction Switch Valve for reaction (RSV)					•	•			•	•
OSP override on RSV					•	•			•	•
LS shuttle (SBW or 2WS)								•		
EF and T internally connected				•						
Disengage without SASA (hydraulic disengage)**									•	•
Electrical disengage, for example, by SASA	•	•	•	•	•	•	•	•		

^{*} Contact Danfoss Power Solutions for information.

Danfoss can accept no responsibility for possible errors in catalogues, brochures and other printed material. Danfoss reserves the right to alter its products without notice. This also applies to products already on order provided that such alterations can be made without changes being necessary in specifications already agreed.

All trademarks in this material are property of the respective companies. Danfoss and the Danfoss logotype are trademarks of Danfoss A/S. All rights reserved.

4 | © Danfoss | April 2017 Al00000322en-US0201

^{**} Variable steer mode is not available when using hydraulic disengage.