

**Data Sheet** 

# **Open Circuit Piston Motors**Reverse Displacement Motor (RDM)

For more than 40 years, Danfoss has been developing state-of-the-art components and systems for mobile machinery used in off-highway operations around the world. We have become a preferred supplier by offering the best of what really matters: the hardware inside your vehicle application.

The Reverse Displacement Motor (RDM) is designed for use in mobile open circuit applications. It offers reverse functionality without external valves, and provides system robustness with available anticavitation and shock valves. The RDM uses the existing and proven technology of the Danfoss L/K motor. These motors have been optimized with regard to options, life, package size and installed cost.

The RDM is a two-position reversing motor, with smooth, shift-on-the-go capability. The integrated proportional shifting valve uses system pressure. It allows reversing functionality without external valves and external pressure supply.



#### **Features**

#### **Designed for Durability and Flexibility**

- Especially designed for open circuit applications with a need for reverse functionality
- Five displacements allow the optimum selection of a hydraulic motor to fit your application
- Reliability uses existing and proven technology of Danfoss L&K motors

## **Installation and Packaging benefits**

- Short and compact
- High efficiency nine piston rotating groups with an 18 degree maximum angle
- Uses system pressure for shifting no external pressure supply needed
- Integrated shifting valve enables reversing – no external valves needed – less hoses – less losses – simple and clean installation
- 12 V<sub>DC</sub> and 24 V<sub>DC</sub> valves

#### **Wide Range of Options**

- Fail Safe: Without control signal, the motor is biased to maximum forward speed
- Damped shifting from reverse to forward
- Shaft options with dust seal protector
- Integrated system protection anticavitation and shock valve
- High capacity bearings to withstand axial fan forces
- Complimentary to Danfoss Series 45 open circuit pumps with electronic proportional control
- PLUS+1<sup>®</sup> micro controller with fan drive software available
- This motor has the capability to be held at or near neutral for potential added system power savings or faster heating of the engine at start-up
- Variety of porting options allow for easier system configurations system configurations

- Metric O-Ring boss
- SAE O-Ring boss
- Split flange
- A speed sensor is available

### **Applications**

- · Fan Drives with reverse functionality
- Conveyers
- Etc.

Comprehensive technical literature online at *powersolutions.danfoss.com* 

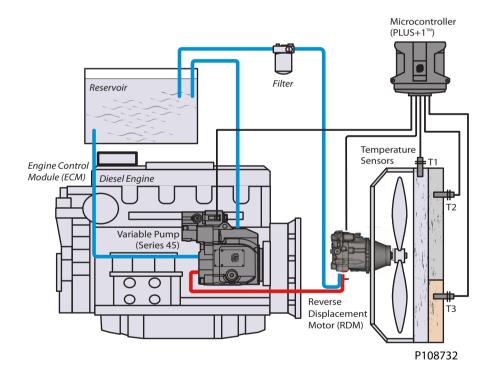


# **Technical Specifications**

Parameter		Unit	LM25	LM30	LM35	KM38	KM45	
Displacement (maximum)		cm <sup>3</sup> [in <sup>3</sup> ]	25 [1.50]	30 [1.83]	35 [2.14]	38 [2.32]	45 [2.75]	
Weight		kg [lb]	17.5 [38.6]					
Theoretical torque		N·m/bar [lbf·in/1000 psi]	0.40 [244]	0.48 [293]	0.56 [347]	0.60 [366]	0.72 [439]	
Output speed	Rated	min <sup>-1</sup> (rpm)	3400	3500	3600	3600	3500	
	Max.		3950	4150	4300	4000	3900	
System pressure <sup>(1)</sup>	Max.	bar [psi]	350 [5075]	350 [5075]	325 [4715]	350 [5075]	350 [5075]	
Case pressure	Rated	bar [psi]	0.5 [7] above outlet pressure, 2 [29] absolute pressure 2 [29] above outlet pressure, 6 [87] absolute pressure					
	Max.							
Voltage		V <sub>DC</sub>	12, 24					
Current	12 V <sub>DC</sub>	mA	1500 750					
	24 V <sub>DC</sub>							
Connector		-		DEUTSCH connector DT04-2P				

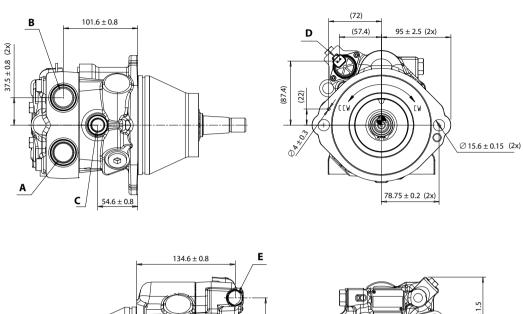
<sup>(1)</sup> Refer to L and K Frame Variable Motors Technical Information 520L0627 for pressure definitions

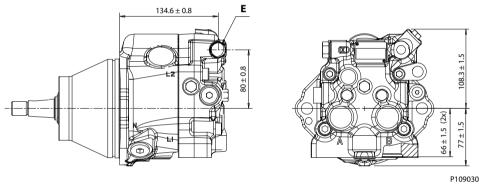
## **Fan Drive Circuit**





# Dimensions





	Description	Metric	Inch	
A/B	System port	ISO 6941-1, M 27x2	ISO 11926-1, 1-1/16-12	
С	Case Drain	ISO 6941-1, M 18x1.5	ISO 11926-1, 3/4-16	
D	Solenoid connector	DEUTSCH DT04-2P		
E	Control gauge port	ISO 6941-1, M 14x1.5	ISO 11926-1, 9/16-18	

© Danfoss | April 2016



**Danfoss** Power Solutions (US) Company 2800 East 13th Street Ames, IA 50010, USA Phone: +1 515 239 6000

Danfoss Power Solutions GmbH & Co. OHG Krokamp 35 D-24539 Neumünster, Germany

Phone: +49 4321 871 0

Danfoss **Power Solutions ApS** Nordborgvej 81 DK-6430 Nordborg, Denmark Phone: +45 7488 2222 Danfoss Power Solutions Trading (Shanghai) Co., Ltd. Building #22, No. 1000 Jin Hai Rd Jin Qiao, Pudong New District Shanghai, China 201206 Phone: +86 21 3418 5200

Danfoss can accept no responsibility for possible errors in catalogues, brochures and other printed material. Danfoss reserves the right to alter its products without notice. This also applies to products already on order provided that such alterations can be made without changes being necessary in specifications already agreed.

All trademarks in this material are property of the respective companies. Danfoss and the Danfoss logotype are trademarks of Danfoss A/S. All rights reserved.